

# BRIDGETON, MO

Click to view full report.

## CITY INFO

#### **Population:**

14,799



Male 48%



Female



**52**%



Married 57%



Single 43%

#### **City rating**

This rating is a weighted average of commute time, crime rate, population, median salary, and more.

## ^^^^

8/10

#### **Overall value**

This score adds annual household income and cost of living to the city rating.

## \*\*\*

7/10

#### **Density** (Population per mile<sup>2</sup>)

Compared to New York, Bridgeton has a very low population density. Bridgeton is perfect for those who like a quiet city.

1,016

BRIDGETON

27,441 **NEW YORK** 

## RESIDENCE



**⇒** Air quality





Average Bad





Weather







**55°F** average temperature



39 years Median home age

-1.21%

Median home age

\$84,250 Median home price

11.48%

Annual property tax

63.6%

Homes owned

26.8%

**Homes rented** 

9.6%

**Homes vacant** 

### COMMUNITY

## **Religious diversity**

55.7%

5.7%

29.4%

**Baptist** 

Catholic

5.1%

4.1%

**Jewish** 

**Other Christian** 



#### **Crime rate** (per 100,000)



Average age



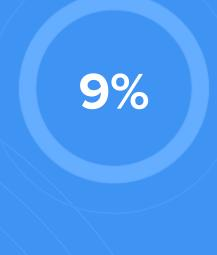
**Political majority** 



**Democrat** 


# LOCALE

**Unemployment** 



# Student teacher ratio 1:15

**Education** 



# 13.5%

**Occupation** 

31.6%

Sales & Office Occupations

Management, business, Art & Scienses

13.6%

**Service Occupation** Production, transportation & Material Moving

11.3% 8.4%

**Natural Resources, Construction & Maitenance** 

**87**%

Some

19% **Bachelors** 

**Graduate or** professional

7%

# diploma

High school

college or associates degree

6%

degree

degree

**TRANSIT** 

# **Public Transportation**

Average commute time Daily breakdown: by transport type






Car





Carpool







船

**Work at Home**