

EAST WINDSOR, CT

Click to view full report.

CITY INFO

Population:

10,783



Male 49%



Female



51%



Married 54%

Single

46%



City rating

This rating is a weighted average of commute time, crime rate, population, median salary, and more.

10/10

Overall value

This score adds annual household income and cost of living to the city rating.

9/10

Density (Population per mile²)

Compared to New York, East Windsor has a very low population density. East Windsor is perfect for those who like a quiet city.

EAST WINDSOR

27,441 **NEW YORK**

RESIDENCE



⇒ Air quality



Best

Weather

Average Bad



Sun





49% **Snow**



51°F average temperature



34 years Median home age

-11.86%

Median home age

\$174,640 Median home price

19.4%

Annual property tax



Homes owned



Homes rented



COMMUNITY

Religious diversity

50.7%

36.7% Catholic

Other Christian

Jewish

7.5% 3.1%


2% **Baptist**



Crime rate (per 100,000)







42



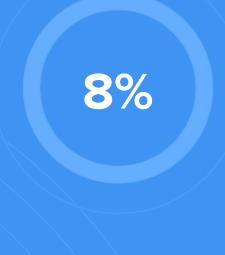
Political majority



Democrat

LOCALE

Unemployment



Student teacher ratio 1:15

Education



15.8% Management, business, Art & Scienses

Occupation

29.5% **Sales & Office Occupations**

11.5% **Service Occupation**

15.6% Production, transportation & Material Moving

High school diploma

83%

11.2%

7% Some

college or

associates

degree

14% **Bachelors**

degree

Natural Resources, Construction & Maitenance

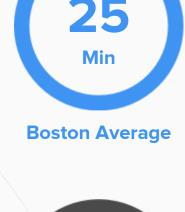


degree

TRANSIT

Public Transportation

Average commute time Daily breakdown: by transport type





Car





Carpool





Work at Home