

NORRISTOWN, PA

Click to view full report.

CITY INFO

Population:

31,315



Male 49%



Female



51%



Married



43%

Single **57%** **City rating**

This rating is a weighted average of commute time, crime rate, population, median salary, and more.

^^^^

6/10

Overall value

This score adds annual household income and cost of living to the city rating.

5/10

Density (Population per mile²)

Compared to New York, Norristown has a low population density. Norristown is perfect for those who want to be in the city without constantly rubbing shoulders.

8,881

NORRISTOWN

27,441

NEW YORK

RESIDENCE



⇒ Air quality



Best

Average Bad



Sun

44% Rain

22% **Snow**

Condition

55°F average temperature



62 years Median home age

-9.74%

Home appreciation rate

\$116,720 Median home price

16.8%

Annual property tax

41.5%

Homes owned

45.3%

Homes rented

13.2% **Homes vacant**

COMMUNITY

Religious diversity

46.7%

35.2% Catholic

6.2%

7%

Other Christian

Jewish

5%

Lutheran



Crime rate (per 100,000)



Average age



37


Political majority



Democrat


LOCALE

Unemployment



Student teacher ratio 1:13

Education



9.1% Management, business, Art & Scienses

Occupation

27.9% **Sales & Office Occupations**

22.8% **Service Occupation** 15.8% Production, transportation & Material Moving

9.7% **Natural Resources, Construction & Maitenance**

71%

6% Some

9% **Bachelors**

4% **Graduate or**

professional

High school diploma

degree

college or associates

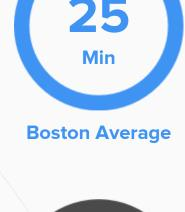
degree

degree

TRANSIT

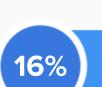
Public Transportation

Average commute time Daily breakdown: by transport type





Car






船

Carpool







Work at Home