

# ROSSFORD, OH

Click to view full report.

## CITY INFO

**Population:** 

6,168



Male 48%



Female




**52**%



Married 58%

Single

42%



## **City rating**

This rating is a weighted average of commute time, crime rate, population, median salary, and more.

^^^^

10/10

### **Overall value**

This score adds annual household income and cost of living to the city rating.

\*\*\*

8/10

**Density** (Population per mile<sup>2</sup>)

Compared to New York, Rossford has a very low population density. Rossford is perfect for those who like a quiet city.

1,434

**ROSSFORD** 

27,441 **NEW YORK** 

## RESIDENCE



**⇒** Air quality



Best

Sun

Average Bad



33% Rain

38% **Snow** 

Condition

**50°F** average temperature



48 years Median home age

-11.16%

Home appreciation rate

\$80,680 Median home price

11.78%

Annual property tax



Homes owned

27.1%

**Homes rented** 

5.7% **Homes vacant** 

## COMMUNITY

## **Religious diversity**

64.3%

17.9%

8.1%

Lutheran

**Catholic** 

5.2%

4.6%

**Other Christian** 

**Methodist** 



**Crime rate** (per 100,000)



38


Average age



**Political majority** 

# LOCALE

**Unemployment** 



## Student teacher ratio 1:15



### 11.6% Management, business, Art & Scienses

Occupation

24.5% **Sales & Office Occupations** 

15.7% **Service Occupation** 

17.8% Production, transportation & Material Moving

9.9%

**Natural Resources, Construction & Maitenance** 

High school diploma

89%

9% Some

college or

associates

degree

15% **Bachelors** 

degree

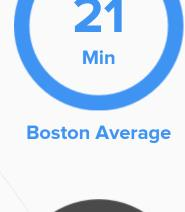


degree

**TRANSIT** 

### **Public Transportation** 1%

Average commute time Daily breakdown: by transport type



**National Average** 

89%

Car



船

Carpool

**Work at Home**