

AMBRIDGE, PA

Click to view full report.

CITY INFO

Population:

6,961



Male 48%




Female



52%



Married 45%



Single 55%

City rating

This rating is a weighted average of commute time, crime rate, population, median salary, and more.

9/10

Overall value

This score adds annual household income and cost of living to the city rating.

8/10

Density (Population per mile²)

Compared to New York, Ambridge has a low population density. Ambridge is perfect for those who want to be in the city without constantly rubbing shoulders.

4,688

AMBRIDGE

27,441 **NEW YORK**

RESIDENCE



⇒ Air quality



Best



44%

37%

Rain

Average Bad

21%

Snow

Condition

51°F average temperature



204 years Median home age

0.04%

Home appreciation rate

\$67,320

Median home price

17.54%

Annual property tax

41.5%

Homes owned

39.2%

Homes rented

19.3%

Homes vacant

COMMUNITY

Religious diversity

48.6% Other

5.9%

35.8%

Other Christian

Methodist

Catholic

4.9%

4.8%

Presbyterian



Crime rate (per 100,000)



Average age

41

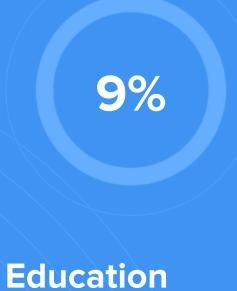
Political majority




Republican

LOCALE

Unemployment



Student teacher ratio 1:15



8% Management, business, Art & Scienses

Occupation

31.7%

Sales & Office Occupations

20.9%

Service Occupation Production, transportation & Material Moving

16% 7.5%

Natural Resources, Construction & Maitenance

74% High school

diploma

8% Some

college or

associates

degree

9%

degree

5% **Bachelors Graduate or**

professional

degree

TRANSIT

Average commute time Daily breakdown: by transport type




Car


Public Transportation

13%



Carpool







Work at Home