

CYPRESS, CA

Click to view full report.

CITY INFO

Population:

47,575



Male 49%




Female 51%



Married



60%



City rating

This rating is a weighted average of commute time, crime rate, population, median salary, and more.

9/10

Overall value

This score adds annual household income and cost of living to the city rating.

8/10

Density (Population per mile²)

Compared to New York, Cypress has a low population density. Cypress is perfect for those who want to be in the city without constantly rubbing shoulders.

7,194 **CYPRESS**

27,441 **NEW YORK**

RESIDENCE



⇒ Air quality



Best

Average Bad



12%



0%

Snow

Sun Rain

Condition **64°F** average temperature



38 years Median home age

2.56%

Median home age

\$441,340

Median home price

7.36% Annual property tax

67.4%

Homes owned

30%

Homes rented

2.6%

Homes vacant

COMMUNITY

Religious diversity

63.7%

Catholic

Other

4.1%

28%

Other Christian

Pentecostal

Mormon

2.4% 1.8%




Crime rate (per 100,000)





39

Average age




Political majority

Republican

LOCALE

Unemployment



Student teacher ratio 1:20



18.4%

Occupation

29.1%

Management, business, Art & Scienses Sales & Office Occupations

10.8%

Service Occupation

9.7% 8%

Production, transportation & Material Moving **Natural Resources, Construction & Maitenance**

90%

diploma

9% Some

21% **Bachelors**

degree

11% **Graduate or** professional

High school

associates degree

college or

degree

TRANSIT

Average commute time Daily breakdown: by transport type



National Average

Public Transportation





船

Work at Home