

SHEBOYGAN **FALLS**

Click to view full report.

CITY INFO

Population:

7,694



Male 48%




Female



52%



Married 64%



Single 37%

City rating

This rating is a weighted average of commute time, crime rate, population, median salary, and more.

^^^^

10/10

Overall value

This score adds annual household income and cost of living to the city rating.

9/10

Density (Population per mile²)

Compared to New York, Sheboygan Falls has a very low population density. Sheboygan Falls is perfect for those who like a quiet city.

1,884

SHEBOYGAN FALLS

27,441

NEW YORK

RESIDENCE



⇒ Air quality



Best



Sun

31%



Average Bad

Condition

4.7° F average temperature



32 years Median home age

-8.58%

Home appreciation rate

\$126,030

Median home price

21.16%

Annual property tax

70.7%

Homes owned

25.5%

Homes rented

3.8%

Homes vacant

COMMUNITY

Religious diversity

35.5%

25.2% Catholic

Other Christian

Lutheran

Methodist

18.6%

18.9%

1.8%



Crime rate (per 100,000)





Average age

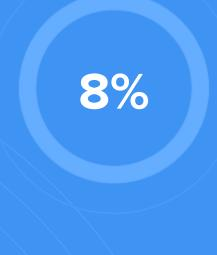
Political majority



41


LOCALE

Unemployment



Student teacher ratio 1 1 4

Education



11.3%

Occupation

22.6% **Sales & Office Occupations**

14.6% **Service Occupation**

30.5% Production, transportation & Material Moving

7.2% **Natural Resources, Construction & Maitenance**

Management, business, Art & Scienses

High school diploma

87%

10% Some

12% Bachelors

degree

3% **Graduate or**

professional

degree

college or associates degree

TRANSIT

Public Transportation

Average commute time Daily breakdown: by transport type



National Average

85%

Car



Carpool

船 **Work at Home**