

# TOMBALL, TX

Click to view full report.

#### CITY INFO

#### **Population:**

10,130



Male 48%



Female




**52**%



Married 54%

Single

46%



### **City rating**

This rating is a weighted average of commute time, crime rate, population, median salary, and more.

# \*\*\*

9/10

#### **Overall value**

This score adds annual household income and cost of living to the city rating.

# \*\*\*

8/10

#### **Density** (Population per mile<sup>2</sup>)

Compared to New York, Tomball has a very low population density. Tomball is perfect for those who like a quiet city.

**TOMBALL** 

27,441 **NEW YORK** 

#### RESIDENCE



**⇒** Air quality



Best





Weather



Sun

45% Rain



Condition

**65°F** average temperature



20 years Median home age

0.8%

Home appreciation rate

\$131,970

Median home price

20.09%

Annual property tax

36.3%

Homes owned

46.9%

**Homes rented** 



#### COMMUNITY

#### **Religious diversity**

59.8% Other

19.9% Catholic

3.6%

13.7%

**Other Christian** 

**Baptist** 

3.1%

**Methodist** 



#### **Crime rate** (per 100,000)



5



36

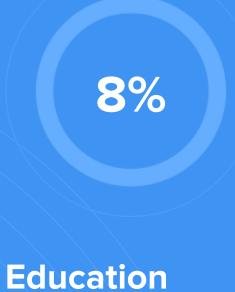
Average age




**Political majority** 

# LOCALE

**Unemployment** 



# Student teacher ratio 1:15



# 12.8%

Occupation

30.5%

Sales & Office Occupations

Management, business, Art & Scienses

17.2% **Service Occupation** 9.7% Production, transportation & Material Moving

11.5%

**Natural Resources, Construction & Maitenance** 

**75**% High school

diploma

5% Some

college or

associates

degree

16% **Bachelors** 

degree

5% **Graduate or** 

professional

degree

**TRANSIT** 

# **Public Transportation**

Average commute time Daily breakdown: by transport type



**National Average** 

81%

Car

14%



船

Carpool

**Work at Home**