

VERNAL, UT

Click to view full report.

CITY INFO

Population:

8,339



Male **50**%



Female



50%



Married 60%





City rating

This rating is a weighted average of commute time, crime rate, population, median salary, and more.

^^^^

10/10

Overall value

This score adds annual household income and cost of living to the city rating.

8/10

Density (Population per mile²)

Compared to New York, Vernal has a very low population density. Vernal is perfect for those who like a quiet city.

1,820

VERNAL

27,441 **NEW YORK**

RESIDENCE



⇒ Air quality



Best

Average Bad



65% Sun



61% **Snow**



47°F average temperature



33 years Median home age

-7.32%

Home appreciation rate

\$89,500 Median home price

6.12% Annual property tax

60.6%

Homes owned

32.9%

Homes rented

6.5% **Homes vacant**

COMMUNITY

Religious diversity

60.8% Mormon

33.3% Other

2.6% 2%

1.3%

Baptist


Catholic

Other Christian



Crime rate (per 100,000)





Average age

30

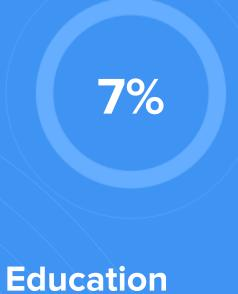
Political majority



Republican

LOCALE

Unemployment



Student teacher ratio 1:21



9.5%

Occupation

27%

Sales & Office Occupations

Management, business, Art & Scienses

17.4%

Service Occupation

13.5% 16.8%

Production, transportation & Material Moving Natural Resources, Construction & Maitenance

82%

diploma

7% Some

11% **Bachelors**

degree

3% **Graduate or**

professional

High school


college or associates degree

degree

TRANSIT

Average commute time Daily breakdown: by transport type



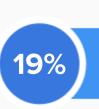


National Average





Public Transportation





船

Work at Home